Better Equality Basket details

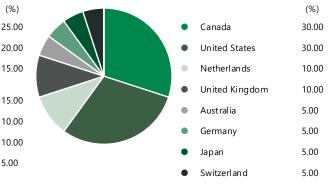
Underlying (20)	(%)
ASML Holding N.V. (ASML NA EQUITY)	5.00
ASX Ltd. (ASX AT EQUITY)	5.00
BCE Inc. (BCE CT EQUITY)	5.00
Canadian Apartment Properties REIT (CAR-U CT EQUITY)	5.00
E.ON SE (EOAN GY EQUITY)	5.00
Ferguson Enterprises Inc (FERG LN EQUITY)	5.00
KLA Corporation (KLAC UW EQUITY)	5.00
Magna International Inc. (MG CT EQUITY)	5.00
Moody's Corporation (MCO UN EQUITY)	5.00
National Grid Plc (NG/ LN EQUITY)	5.00
Qualcomm Inc. (QCOM UW EQUITY)	5.00
S&P Global Inc. (SPGI UN EQUITY)	5.00
Sekisui House Limited (1928 JT EQUITY)	5.00
Swisscom AG (SCMN SE EQUITY)	5.00
Telus Corporation (T CT EQUITY)	5.00
Thomson Reuters Corporation (TRI CT EQUITY)	5.00
TMX Group Ltd. (X CT EQUITY)	5.00
Verizon Communications Inc. (VZ UN EQUITY)	5.00
Willis Towers Watson Plc (WTW UW EQUITY) *Historical prices date back to: 2016-01-05	5.00
Wolters Kluwer NV (WKL NA EQUITY)	5.00

Sectorial Allocation



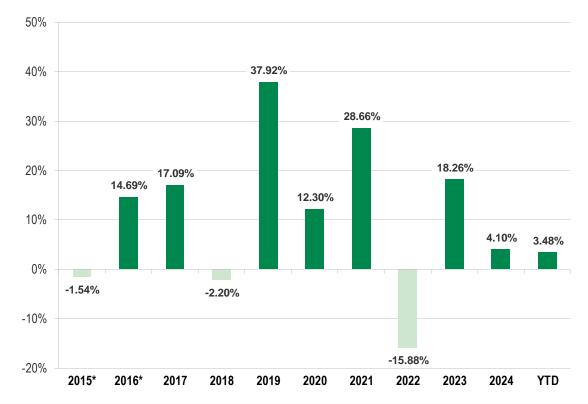
- (%) Financials 25.00 Communications 20.00 Consumer 15.00 Discretionary 15.00 Technology 15.00 Industrials 10.00 Utilities 10.00
- Real Estate

Geographic Allocation



Values as of February 28, 2025. Provided for illustrative purposes only. Past performance is not indicative of future returns For advisor internal use only.

If there is a discrepancy between the information provided in this document and the products characteristics provided in the investment agreement, the later prevail.



Better Equality Basket performance by year

*Historical prices for the period do not include one or more underlyings (see table on the previous page)

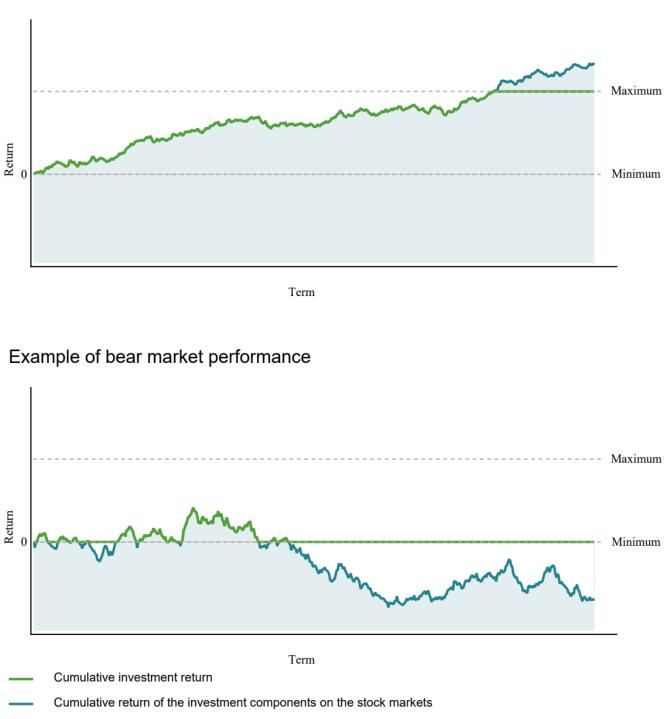
Better Equality Basket performance by period

Period	1 year	2 years	3 years	4 years	5 years	10 years	Annual Compound
Performance	2.85%	10.46%	6.18%	9.16%	11.27%	12.34%*	Returns (%)

*Historical prices for the period do not include one or more underlyings (see table on the previous page)

Values as of February 28, 2025. Provided for illustrative purposes only. Past performance is not indicative of future returns. For advisor internal use only.

If there is a discrepancy between the information provided in this document and the products characteristics provided in the investment agreement, the later prevail.



Example of bull market performance

LEAGUE SAVINGS AND MORTGAGE

Values as of February 28, 2025. Provided for illustrative purposes only. Past performance is not indicative of future returns For advisor internal use only.

If there is a discrepancy between the information provided in this document and the products characteristics provided in the investment agreement, the later prevail.